# Trends in hip fracture incidence and in the prescription of anti-osteoporosis medications during same time period in Belgium (2000-2007)

Hiligsmann, Bruyère, Reginster et al. Arthritis Care & Research. 2012 In press

#### Materials and methods

**Incidence of hip fractures (2000-2007)** 

- -National Hospital Database (INAMI/RIZIV)
- -ICD-9 codes for hip fracture (reduced by yearly multiple registrations (=3.6%))
- -Population aged over 50 years
- -Validity: Permanent Sample (EPS 2.5% of the Belgian population). ≠ less than 2%

#### Prescription of anti-osteoporosis medications

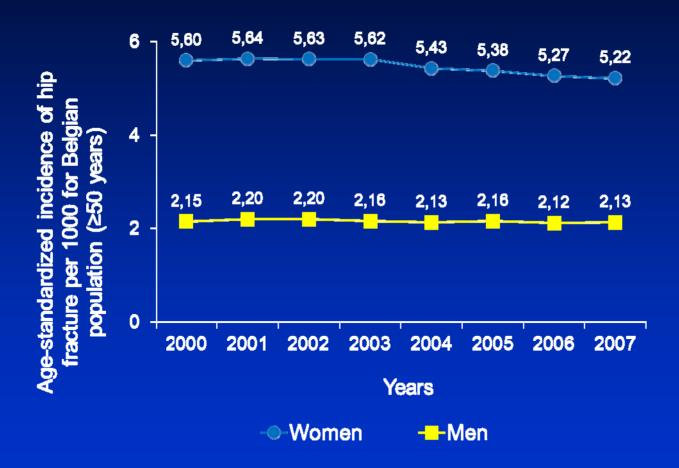
- -INAMI/RIZIV Pharmanet database
- -Expressed as defined daily doses
- -Bisphosphonates, raloxifene, PTH-analogue and strontium ranelate

#### Absolute number of hip fractures in Belgium



Total population aged over 50 years (2007): 2,037,664 (women) -1,724,680 (men)

#### Standardized incidence of hip fracture in Belgium



A direct method of standardization was used, with the year 2005 as reference)

# Trend of hip fractures incidence in Belgium (2000-2007)

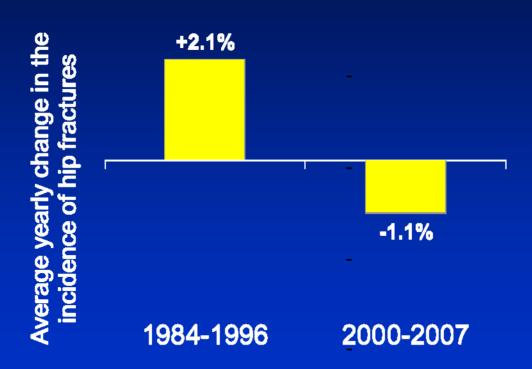
Logistic regression (on age groups and year)

	Women	Men
Average yearly change (%)	-1.12	-0.34
95% CI	-1.41; -0.31	-0.88; 0.25
P value	< 0.0001	0.1983

Female/male ratio for hip fractures

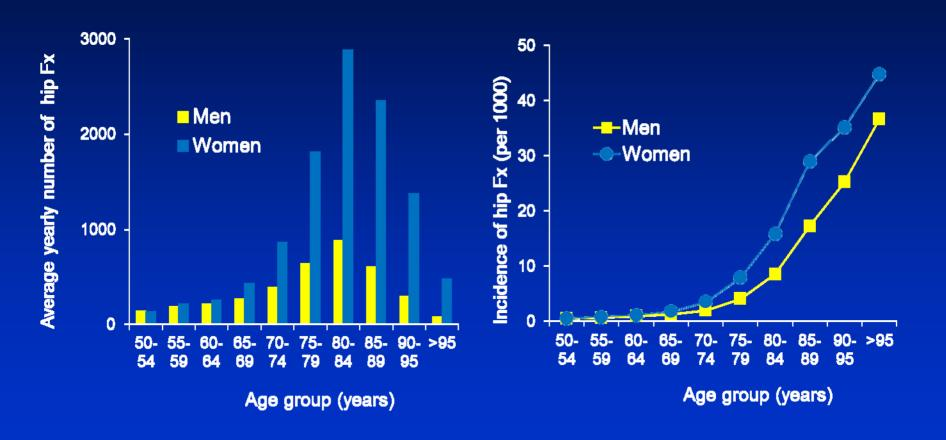
From 3.12 (2000) to 2.95 (2007), p value < 0.0001

## Reversal of the hip fractures secular trend in Belgian women

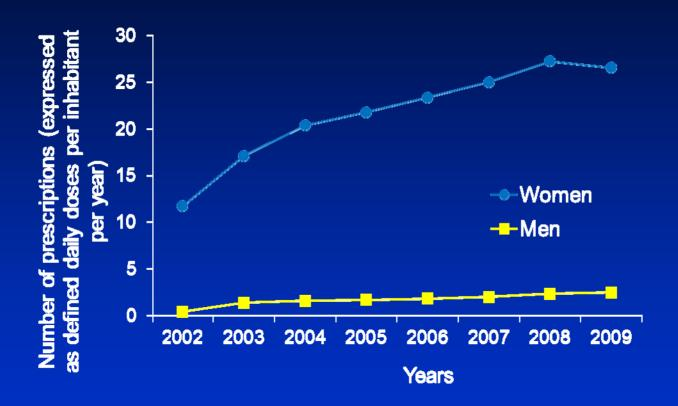


Hiligsmann et al. Arthritis Care Res. 2012 In press Reginster et al. Bull World Health Organ 2001; 79: 942-6

# Number and incidence of hip fractures in Belgium by age groups

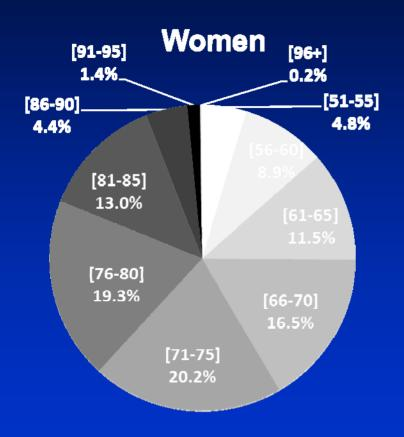


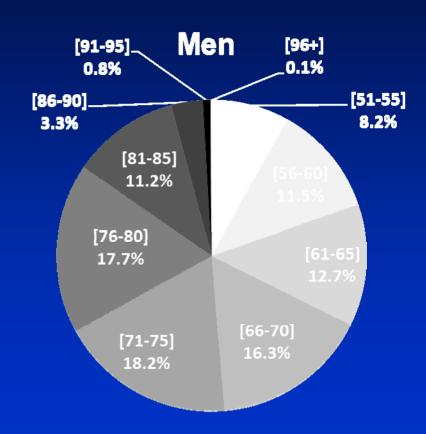
#### Number of prescriptions of anti-osteoporosis medications in Belgium (2002-2009)



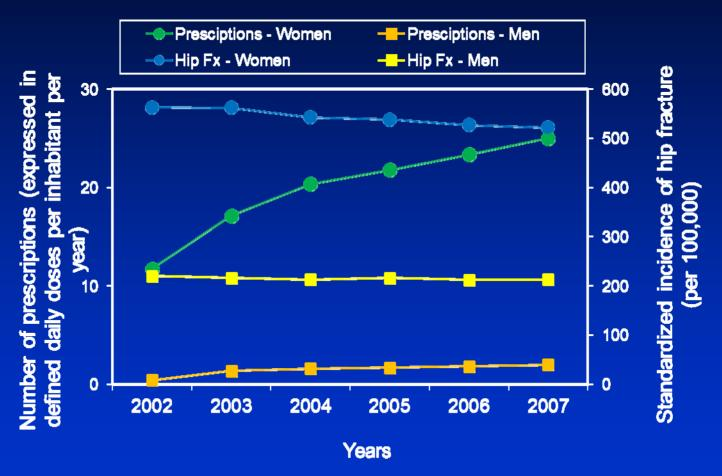
In population aged over 50 years

## Distribution of anti-osteoporosis medications by age groups in Belgium (population aged over 50 years, 2002-2007)





#### Hip fracture incidence and prescriptions of antiosteoporosis medications in Belgium (2002-2007)

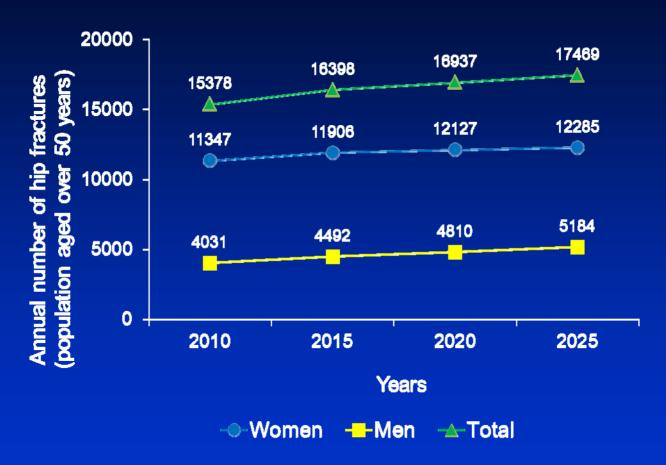


Pearson's correlation (Women): -0.93 (P value: 0.0063)

In population aged over 50 years

Hiligsmann et al. Arthritis Care Res. 2012 In press

## **Expected number of hip fractures** in Belgium until 2025



Assuming the secular change observed between 2000-2007 will be maintained! Projections should be interpreted with cautious

Hiligsmann et al. Arthritis Care Res. 2012 In press